



## Rhoge Island

#### Department of Justice Bureau of Alcohol, Tobacco, Firearms and Explosives

Office of Strategic Intelligence and Information Data Source: Firearms Tracing System

January 1, 2015 - December 31, 2015

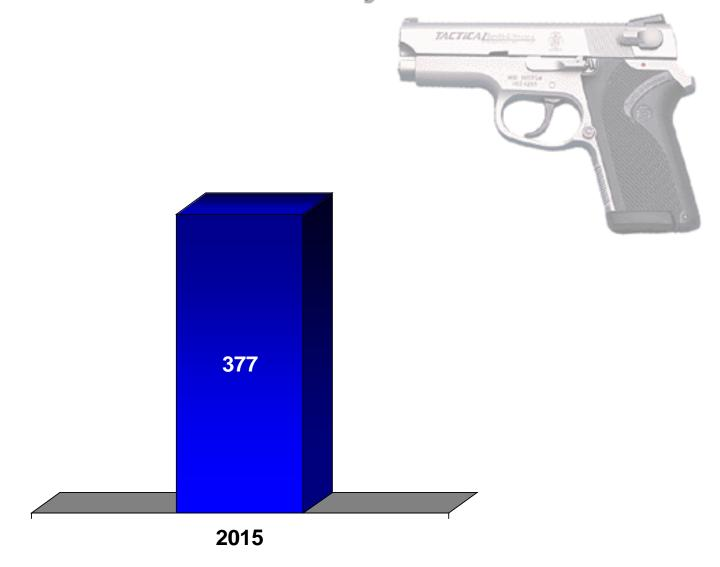


### ATF Firearms Trace Data Disclaimer

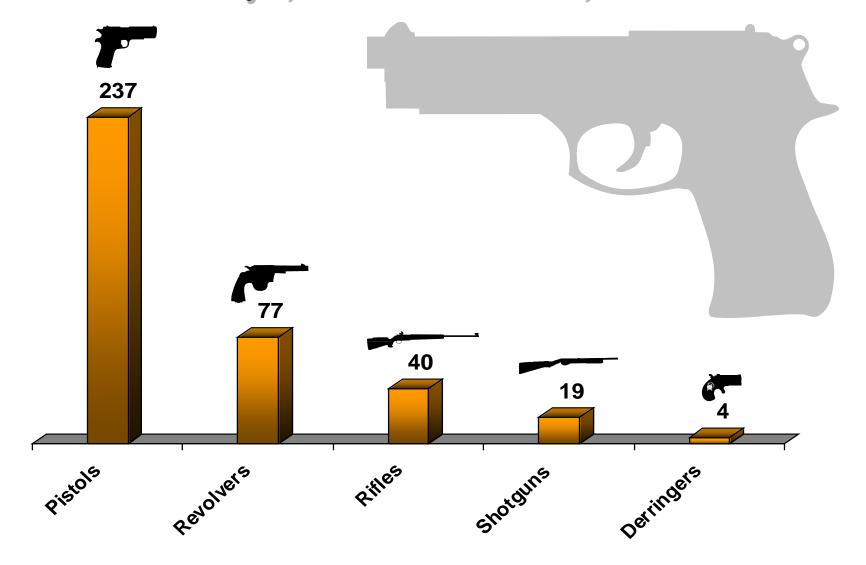


- (1) Firearm traces are designed to assist law enforcement authorities in conducting investigations by tracking the sale and possession of specific firearms. Law enforcement agencies may request firearms traces for any reason, and those reasons are not necessarily reported to the Federal Government. Not all firearms used in crime are traced and not all firearms traced are used in crime.
- (2) Firearms selected for tracing are not chosen for purposes of determining which types, makes or models of firearms are used for illicit purposes. The firearms selected do not constitute a random sample and should not be considered representative of the larger universe of all firearms used by criminals, or any subset of that universe. Firearms are normally traced to the first retail seller, and sources reported for firearms traced do not necessarily represent the sources or methods by which firearms in general are acquired for use in crime.

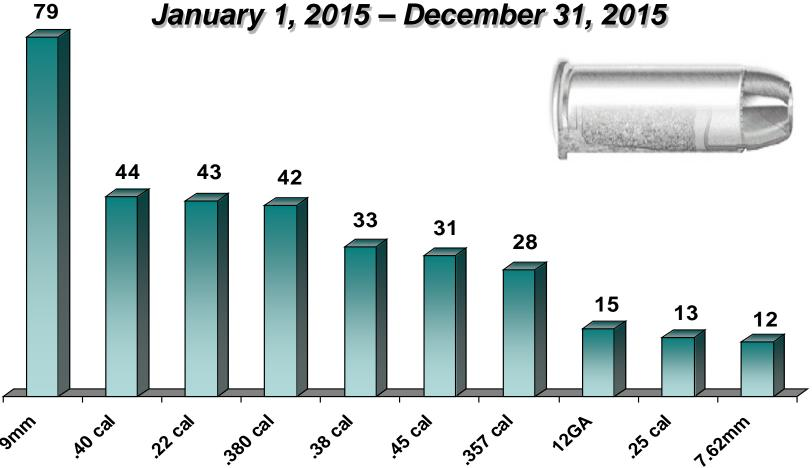
### Total Number of Firearms Recovered and Traced in Rhode Island by Calendar Year



Firearm Types with a Rhode Island Recovery January 1, 2015 – December 31, 2015



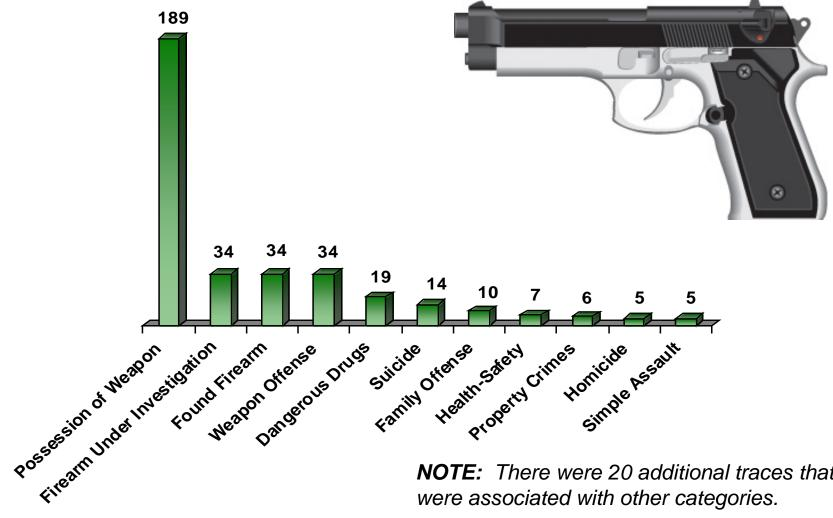
## Top Calibers Reported on Firearm Traces with a Rhode Island Recovery



**NOTE:** There were 37 additional traces that were associated with other calibers.

#### Top Categories Reported on Firearm Traces with a Rhode Island Recovery

January 1, 2015 - December 31, 2015



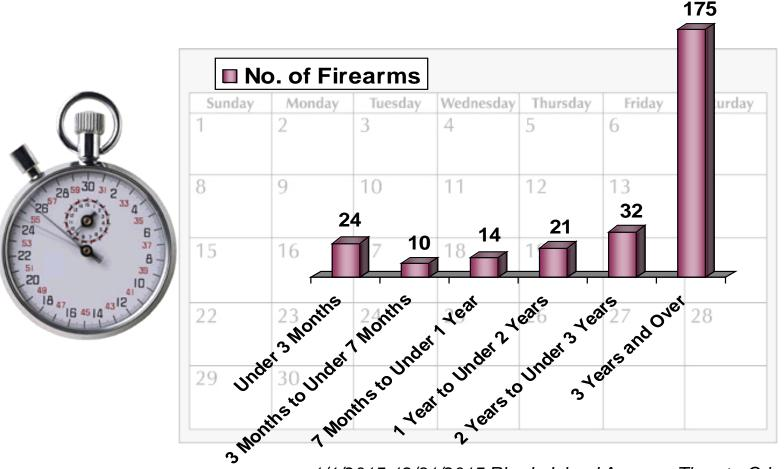
**NOTE:** There were 20 additional traces that were associated with other categories.

Top 15 Source States for Firearms with a Rhode Island Recovery January 1, 2015 - December 31, 2015 (RI) 2 (NJ) **10 NOTE:** An additional six states accounted for six other traces. The source state was identified in 282 total traces.

\*There were eight states tied with two traces each.

#### Time-To-Crime Rates for Firearms with a Rhode Island Recovery

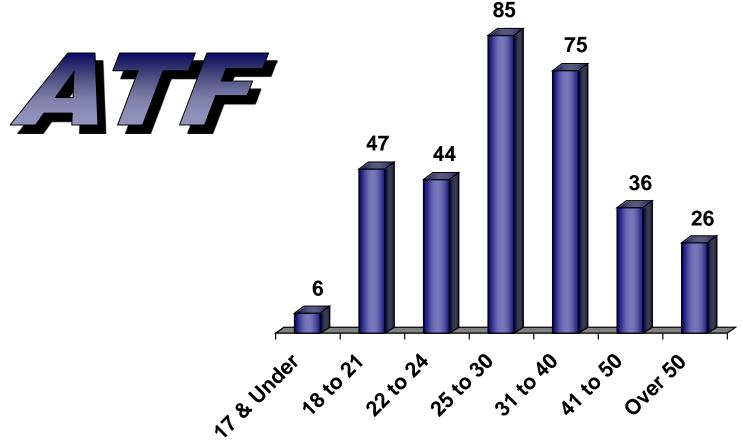
January 1, 2015 - December 31, 2015



1/1/2015-12/31/2015 Rhode Island Average Time-to-Crime: **9.32 Years** 1/1/2015-12/31/2015 National Average Time-to-Crime: **10.48 Years** 

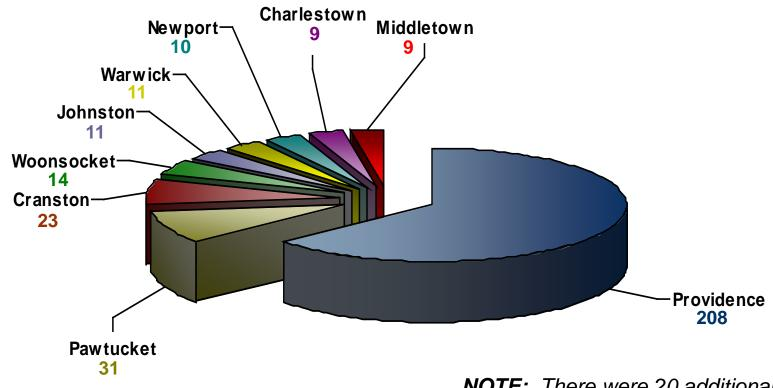
## Age of Possessors for Firearms with a Rhode Island Recovery

January 1, 2015 - December 31, 2015



1/1/2015-12/31/2015 Rhode Island Average Age of Possessor: **32 Years** 1/1/2015-12/31/2015 National Average Age of Possessor: **36 Years** 

# Top Recovery Cities for Firearms with a Rhode Island Recovery January 1, 2015 – December 31, 2015



**NOTE:** There were 20 additional municipalities that accounted for 51 other traces.

### Analytical Criteria Used to Compile the Enclosed Statistics

- Total Number of Firearms Recovered and Traced
  - •Includes traces with a recovery state of Rhode Island. Traces in which the recovery state was not provided were included when the requesting agency state was equal to Rhode Island.
  - •Includes Firearms Recovered and Traced between 1/1/2015 12/31/2015, or, if the recovery date was blank, the trace entry date was between 1/1/2015 12/31/2015.
  - •Duplicate traces, Firearms Not Recovered, Gun Buyback and Firearms Turned In are not included in this figure.
  - •Data was extracted from the Firearms Tracing System (FTS) on April 11, 2016.
  - •All traces may not have been submitted or completed at the time of this study.
- Firearm Types and Calibers with a Rhode Island Recovery
  - •Includes same criteria as Total Number of Firearms Recovered and Traced.
- Top Categories Reported on Firearm Traces with a Rhode Island Recovery
  - •Includes same criteria as Total Number of Firearms Recovered and Traced. Beginning in CY 2010, attempted homicide, attempted suicide and negligent vehicular manslaughter are reported in separate categories.
- Top Source States for Firearms with a Rhode Island Recovery
  - •Includes same criteria as Total Number of Firearms Recovered and Traced.
  - •Traces must identify a purchaser and the state in which the final dealer is located.
- Time-to-Crime Rates for Firearms with a Rhode Island Recovery
  - •Includes same criteria as Total Number of Firearms Recovered and Traced.
  - •Traces must identify a purchaser.
  - •Time-to-Crime was calculated for those traces in which the purchase date could be subtracted from the recovery date.
- Age of Possessors for Firearms with a Rhode Island Recovery
  - •Includes traces that provide a possessor and the possessor's date of birth.
  - •Possessor's age is calculated by subtracting the possessor's date of birth from the recovery date.
- Top Recovery Cities for Firearms with a Rhode Island Recovery
  - •Includes same criteria as Total Number of Firearms Recovered and Traced.
  - •Includes traces with a recovery city, or, if the recovery city was not provided, the requesting agency had jurisdiction only within that city.