P. O.			- MANANANA
	Justification	b 10	
1c. Special Instruction			
Part II - Crime Cod			
2a. NCIC Crime Co	de**: 2b. Project Code, Pro Branch, ATF Nat		btain a
Part III - ATF Agen			
3a. Organization Co	Fax Number: E-Mail:		Special Age
3d. Badge Number	3e. ATF Case Nu	umber 3f. Field 0	Office
	ncy Requesting Trace		
42 OPI Number*	4b. Phone Numb Fax Number: E-Mail:	er: 4c. Other	Agency Officer's
e Number	4e. Other Agency	Case Number 4f. Depar	Iment/Unit
4g. Mailing Address		~	And a subscreen
Part V - Firearms I	formation	∕	
	(From Frame or Receiver)	therated (If yes, complete 5c. 1	irearms Manufacturer*
5d. Type*	5e. Calib	er* 5f. Model* 5g	. Country of Origin* (Importer required if other than U.S.
5h. Importer*		5i. Additional Markings	2
		<u> </u>	\sim
Part VI - Possessor 6a. Name (Last, Fir		L	<u> </u>
6b. Alias (If given)	(Last, First, Middle, Suffix)		6c. Alias Date of Birth
6d. Height 6	e. Weight 6f. Sex	5g. Race (Check one only)	6 Address - Route Numb
		American Indian or Alaskan Native Black or African American	Asian Hispanic
		Native Hawaiian or Other Pacific Islander Other (Specify)	White
6i. Apt. Number	j. Street No. 6k. Direction		
6n. County	60. State	6p. Zip Code (Nine Digit Number)	6q. Country
6r. Date of Birth	6s. Place of Birth	6t. Possessor's ID Number	6u. ID Type/St
or. Date of Diffi			
			3312.1 January 2007





Department of Justice Bureau of Alcohol, Tobacco, Firearms and Explosives

Office of Strategic Intelligence and Information Data Source: Firearms Tracing System

January 1, 2016 – December 31, 2016

#173883



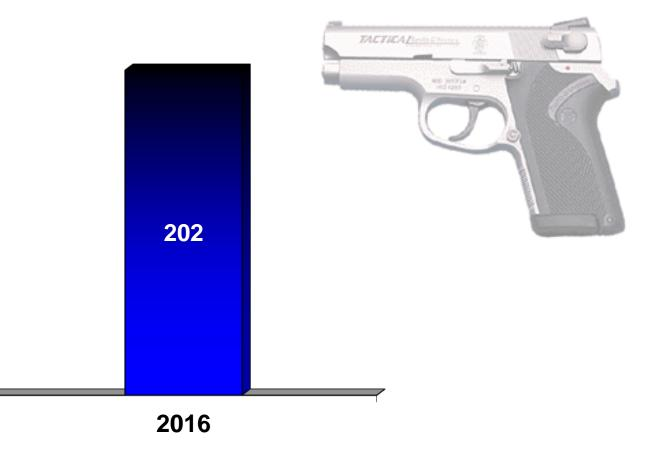
ATF Firearms Trace Data Disclaimer



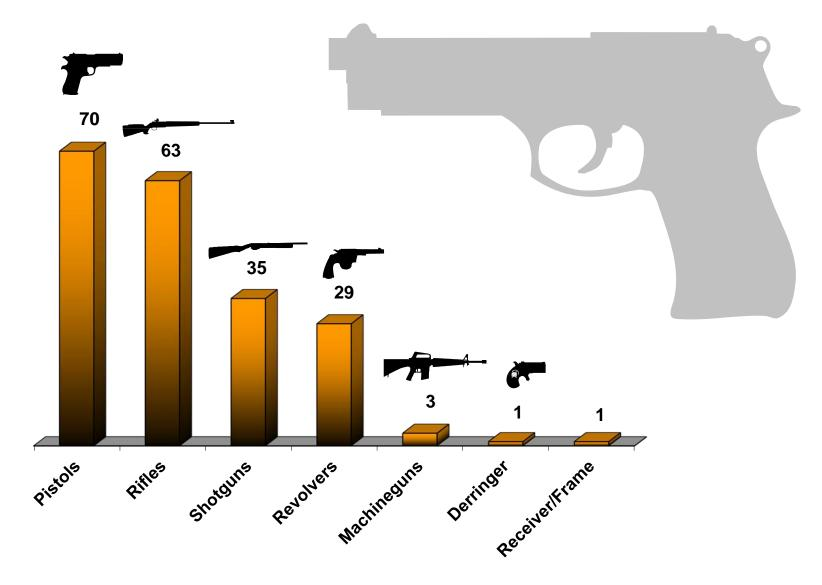
- (1) Firearm traces are designed to assist law enforcement authorities in conducting investigations by tracking the sale and possession of specific firearms. Law enforcement agencies may request firearms traces for any reason, and those reasons are not necessarily reported to the Federal Government. Not all firearms used in crime are traced and not all firearms traced are used in crime.
- (2) Firearms selected for tracing are not chosen for purposes of determining which types, makes or models of firearms are used for illicit purposes. The firearms selected do not constitute a random sample and should not be considered representative of the larger universe of all firearms used by criminals, or any subset of that universe. Firearms are normally traced to the first retail seller, and sources reported for firearms traced do not necessarily represent the sources or methods by which firearms in general are acquired for use in crime.



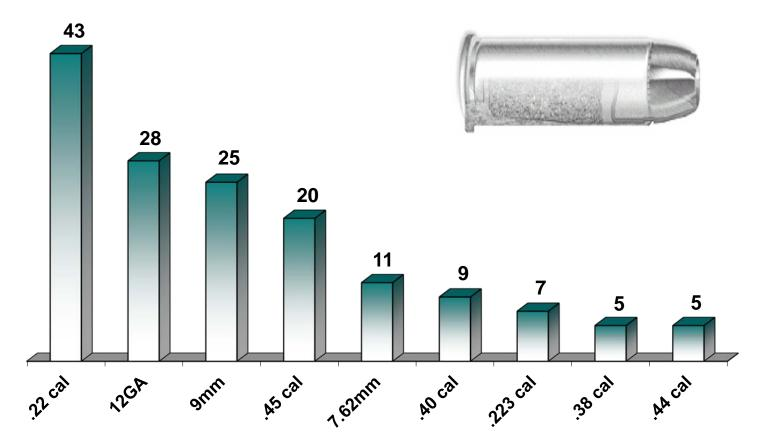
Total Number of Firearms Recovered and Traced in Hawaii by Calendar Year



Firearm Types with a Hawaii Recovery January 1, 2016 – December 31, 2016

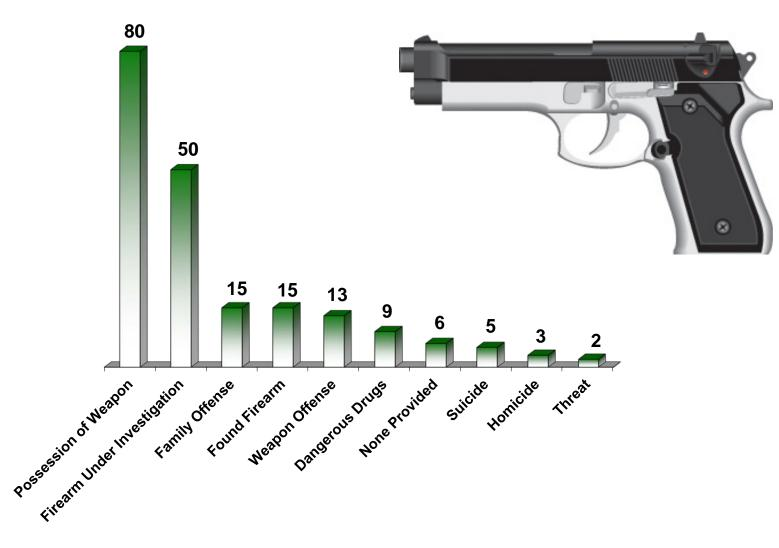


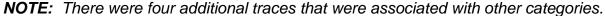
Top Calibers Reported on Firearm Traces with a Hawaii Recovery January 1, 2016 – December 31, 2016



NOTE: There were 42 additional traces that were associated with other calibers. There were seven traces with an unknown caliber.

Top Categories Reported on Firearm Traces with a Hawaii Recovery January 1, 2016 – December 31, 2016





Top 15 Source States for Firearms with a Hawaii Recovery January 1, 2016 – December 31, 2016 7 (AK) 5 3 (MD) 19 2 2 4 4 3 61 (HI)

NOTE: The source state was identified in 130 total traces

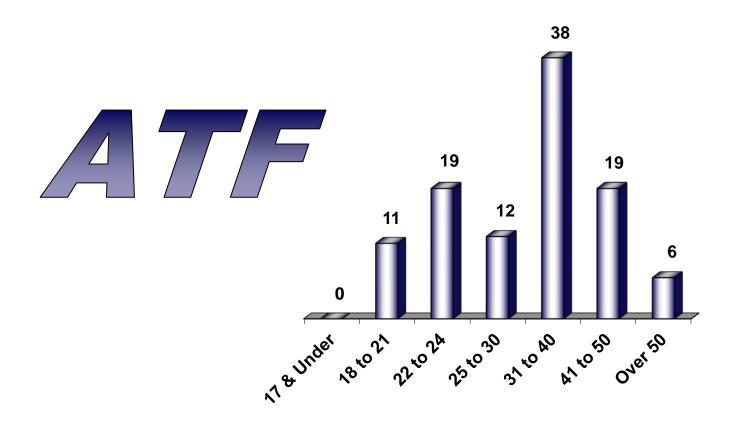
*There were 16 states tied with 1 trace each.

Time-To-Crime Rates for Firearms with a Hawaii Recovery January 1, 2016 – December 31, 2016



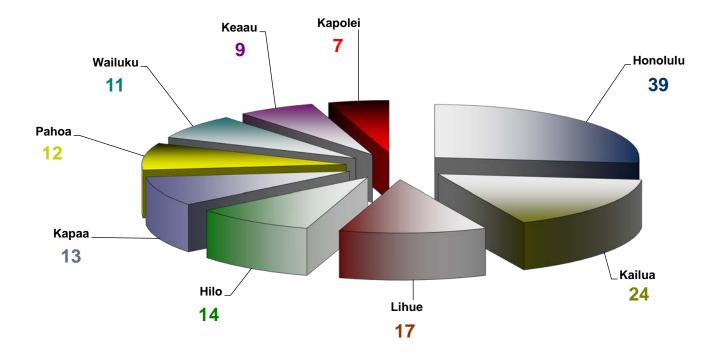
1/1/2016-12/31/2016 Hawaii Average Time-to-Crime: **14.94 Years** 1/1/2016-12/31/2016 National Average Time-to-Crime: **9.79 Years**

Age of Possessors for Firearms with a Hawaii Recovery January 1, 2016 – December 31, 2016



1/1/2016-12/31/2016 Hawaii Average Age of Possessor: **34 Years** 1/1/2016-12/31/2016 National Average Age of Possessor: **35 Years**

Top Recovery Cities for Firearms with a Hawaii Recovery January 1, 2016 – December 31, 2016



NOTE: There were 25 additional municipalities that accounted for 56 other traces.

Analytical Criteria Used to Compile the Enclosed Statistics

• Total Number of Firearms Recovered and Traced

- Includes traces with a recovery state of Hawaii. Traces in which the recovery state was not provided were included when the requesting agency state was equal to Hawaii.
- Includes Firearms Recovered and Traced between 1/1/2016 12/31/2016, or, if the recovery date was blank, the trace entry date was between 1/1/2016 12/31/2016.
- Duplicate traces, Firearms Not Recovered, Gun Buyback and Firearms Turned In are not included in this figure.
- Data was extracted from the Firearms Tracing System (FTS) on April 11, 2017.
- All traces may not have been submitted or completed at the time of this study.

• Firearm Types and Calibers with a Hawaii Recovery

- Includes same criteria as Total Number of Firearms Recovered and Traced.
- Top Categories Reported on Firearm Traces with an Hawaii Recovery
 - Includes same criteria as Total Number of Firearms Recovered and Traced. Beginning in CY 2010, attempted homicide, attempted suicide and negligent vehicular manslaughter are reported in separate categories.
- Top Source States for Firearms with a Hawaii Recovery
 - Includes same criteria as Total Number of Firearms Recovered and Traced.
 - Traces must identify a purchaser and the state in which the final dealer is located.
- Time-to-Crime Rates for Firearms with a Hawaii Recovery
 - Includes same criteria as Total Number of Firearms Recovered and Traced.
 - Traces must identify a purchaser.
 - Time-to-Crime was calculated for those traces in which the purchase date could be subtracted from the recovery date.
- Age of Possessors for Firearms with a Hawaii Recovery
 - Includes same criteria as Total Number of Firearms Recovered and Traced.
 - Includes traces that provide a possessor and the possessor's date of birth.
 - Possessor's age is calculated by subtracting the possessor's date of birth from the recovery date.
- Top Recovery Cities for Firearms with a Hawaii Recovery
 - Includes same criteria as Total Number of Firearms Recovered and Traced.
 - Includes traces with a recovery city, or, if the recovery city was not provided, the requesting agency had jurisdiction only within that city.