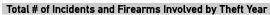
CINCINNATI, OH

FFL BURGLARIES, ROBBERIES, & LARCENIES, 2017 - 2021





% of Thefts by Number of Firearms Stolen

Theft Incidents Firearms Involved

8

5

3

2
2

2
2

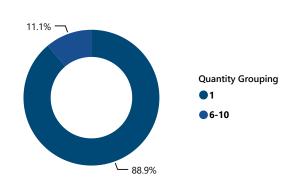
2017

2018

2019

2020

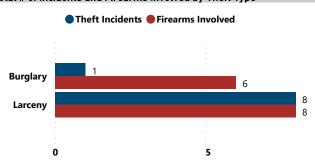
2021



Thefts and Firearms Stolen by FFL Type						
FFL Type	Total Incidents	% Total Incidents	Total # Firearms Involved	% Total Firearms Involved		
01	7	77.8%	12	85.7%		
02	2	22.2%	2	14.3%		
Total	9	100.0%	14	100.0%		



Total # of Incidents and Firearms Involved by Theft Type



Average and Median # of Firearms Involved per Theft Incident by Theft Type



Firearms Stolen by Weapon Type							
Weapon Type	Total # Firearms Involved		% of Total				
PISTOL		12	85.7%				
REVOLVER		1	7.1%				
RIFLE		1	7.1%				
Total		14	100.0%				

RECOVERED FIREARMS ASSOCIATED WITH ALL FFL BURGLARIES, ROBBERIES, & LARCENIES WITHIN CITY, 2017 - 2021

Total Theft Incidents w/ at Least 1 Recovered Firearm

Total # of Recovered Firearms

Average # of Firearms Recovered per Theft Incident w/ at Least 1 Recovered Firearm

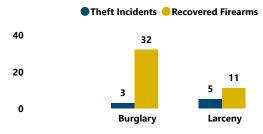
Decovered Eigeners by Decesees A

Total


Median # of Firearms Recovered per Theft Incident w/ at Least 1 Recovered Firearm

100.00%

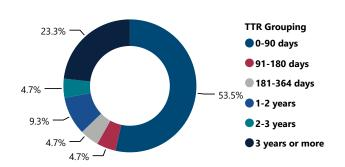
Total # of Theft Incidents Involving at Least 1 Recovered Firearm by Theft Type



Average and Median # of Firearms Recovered per Theft Incident Involving at Least 1 Recovered Firearm by Theft Type




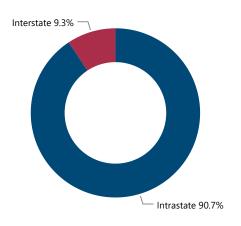
% Total of Recovered Firearms by Time-to-Recovery Grouping

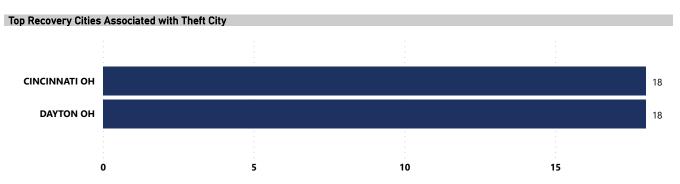


Recovered Firearms by Possessor Age						
Possessor Age Grouping		# of Recovered Firearms	% of Total Recovered Firearms w/ Possessor Age Determined			
	17 and below	1	2.33%			
	18-24	5	11.63%			
	25-34	28	65.12%			
	35 and older	9	20.93%			

% Total of Recovered Firearms by Theft-to-Recovery Location







CRIME GUNS RECOVERED AND TRACED, 2017 - 2021

Traced Crime Guns

9,982

Traced Crime Guns to a Known Purchaser

8,484

Median TTC (Years)

2.7

Crime Guns by TTC Grouping

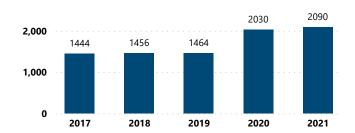
Median Age of Possessor

31

Top Source States						
	Source State	# of Recovered Crime Guns				
ОН		6,226				
KY		1,244				
IN		270				
FL		93				
GA		78				
Total		7,911				

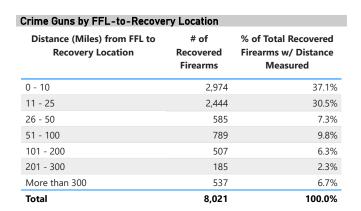
Top Source Cities						
Source City	Source State	# of Recovered Crime Guns				
CINCINNATI	ОН	2,715				
FLORENCE	KY	431				
N COLLEGE HL	ОН	418				
CHEVIOT	ОН	228				
HAMILTON	ОН	206				
Total		3,998				

Crime Guns Traced to a Known Purchaser by Year



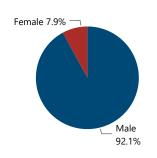
		LESS THAN 1 YEAR 2175 (25.7%)
MORE THAN 3 YEARS 4364 (51.5%)		1-3 YEARS 1931 (22.8%)

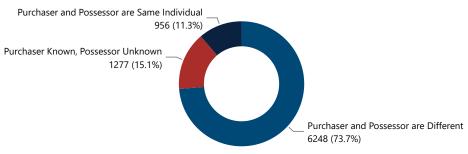
Crime Guns by Possessor Age						
Possessor Age Group	# of Recovered Firearms	% of Total Recovered Firearms w/ Possessor Age Determined				
17 and below	336	4.1%				
18-21	1,085	13.3%				
22-24	1,070	13.1%				
25-34	3,107	38.1%				
35-44	1,515	18.6%				
45-54	569	7.0%				
55-64	286	3.5%				
65 and Over	190	2.3%				
Total	8,158	100.0%				



Crime Guns by Possessor Gender

Crime Guns by Purchaser/Possessor Grouping when Purchaser is Known





CRIME GUNS SOURCED FROM THIS CITY, 2017 - 2021

Traced Crime Guns

4,553

Traced Crime Guns to a Known Purchaser

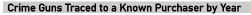
4,318

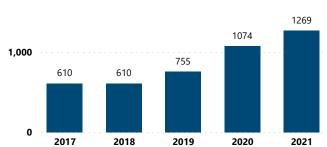
Median TTC (Years)

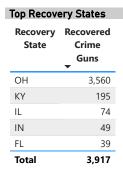
1.8

Median Age of Purchaser

32

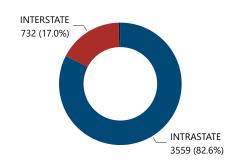




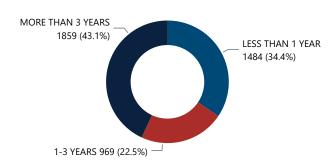


Top Recovery Cities						
Recovery City/State	Recovered Crime Guns					
CINCINNATI, OH	2,715					
COVINGTON, KY	102					
DAYTON, OH	96					
COLUMBUS, OH	91					
HAMILTON, OH	91					
Total	3,095					

Crime Guns by Source-to-Recovery Location



Crime Guns by TTC Grouping

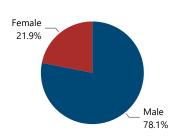


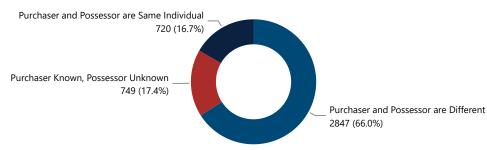
Crime Guns by Purchaser Age

Purchaser Age Group	# of Recovered Firearms	% of Total Recovered Firearms w/ Purchaser Age Determined
18-21	244	5.8%
22-24	835	19.9%
25-34	1,545	36.8%
35-44	724	17.2%
45-54	383	9.1%
55-64	302	7.2%
65 and Over	166	4.0%
Total	4,199	100.0%

Crime Guns by Purchaser-to-FFL Location							
Distance (Miles) from Purchaser's Known Residence to FFL Location	# of Recovered Firearms	% of Total Recovered Firearms w/ Distance Measured					
0 - 10	2,970	70.7%					
11 - 25	1,016	24.2%					
26 - 50	106	2.5%					
51 - 100	65	1.5%					
101 - 200	22	0.5%					
201 - 300	15	0.4%					
More than 300	6	0.1%					
Total	4.200	100.0%					

Crime Guns by Purchaser Gender Crime Guns by Purchaser/Possessor Grouping when Purchaser is Known





RECOVERED CRIME GUN CHARACTERISTICS, 2017 - 2021

Most Frequently Traced Crime Gun Type

PISTOL

Most Frequently Traced Crime Gun Caliber

9

Most Frequently Traced Crime Gun Make-Type-Caliber

TAS-P-9

Suspected PMFs Recovered and Traced

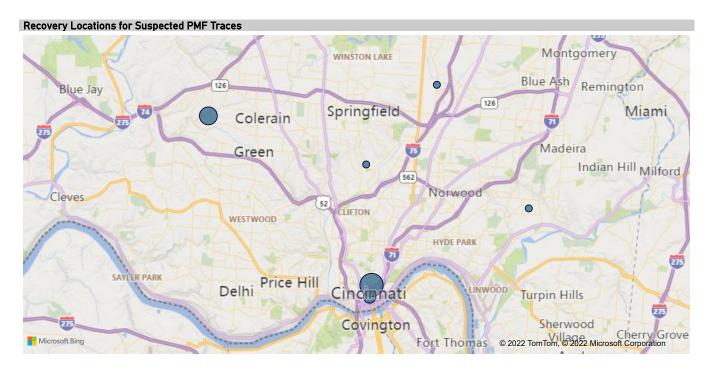
15

Most Common Types of Crime Guns Recovered and Traced											
Weapon Description	2017	% Change 2017-2018	2018	% Change 2018-2019	2019	% Change 2019-2020	2020	% Change 2020-2021	2021	% Change 2017-2021	Total ▼
PISTOL	1,353	-2.0 %	1,326	4.5 %	1,386	45.8 %	2,021	-1.9 %	1,982	46.5 %	8,068
REVOLVER	245	-17.1 %	203	-1.0 %	201	-45.3 %	110	56.4 %	172	-29.8 %	931
RIFLE	141	-3.5 %	136	-20.6 %	108	25.9 %	136	-8.1 %	125	-11.3 %	646
SHOTGUN	73	-5.5 %	69	-23.2 %	53	-45.3 %	29	51.7 %	44	-39.7 %	268
Total	1,812	-4.3 %	1,734	0.8 %	1,748	31.4 %	2,296	1.2 %	2,323	28.2 %	9,913

Top Crime Gun Calibers					
Caliber	# of Recovered Crime Guns				
9	4,306				
40	1,197				
380	1,039				
22	736				
45	668				
38	466				
25	232				
12	212				
762	193				
357	184				
Total	9,233				

Top Crime Gun Type-Caliber Combinations	
Weapon Type-Caliber	# of Recovered Crime Guns
P-9	4,256
P-40	1,194
P-380	1,039
P-45	654
PR-38	450
P-22	366
P-25	231
S-12	212
PR-22	183
R-22	172
Total	8,757

Top Crime Gun Make-Type-Caliber Combinations	
Make-Weapon Type-Caliber	# of Recovered Crime Guns
TAS-P-9	857
GLC-P-9	691
SW-P-9	652
GLC-P-40	397
SW-P-40	355
SR-P-9	347
SKY-P-9	324
SR-P-380	208
HIH-P-9	187
IMC-P-9	186
Total	4,204



BALLISTIC EVIDENCE IN NIBIN, 2017 - 2021

Total Casings and Test Fires

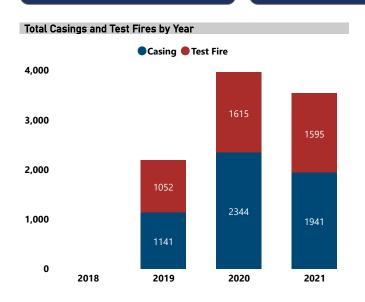
9,988

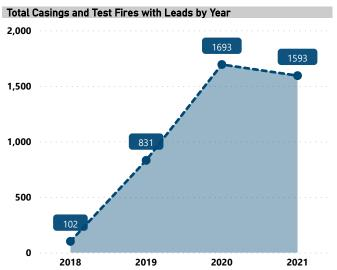
Casings and Test Fires with NIBIN Leads

4,219

Lead Rate

42.2%





RECOVERED PISTOLS IN NIBIN, 2017 - 2021

Total Pistols

4,107

Pistols with Leads

908

Lead Rate

22.1%

Median TTFS (Years)

2.4

