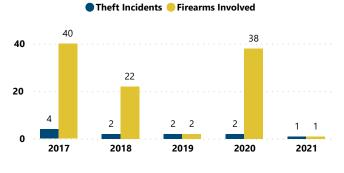
DELAWARE

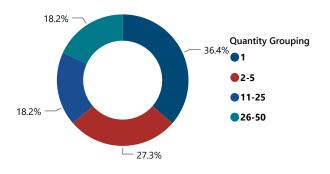
FFL BURGLARIES, ROBBERIES, & LARCENIES, 2017 - 2021



Total # of Incidents and Firearms Involved by Theft Year



% of Thefts by Number of Firearms Stolen

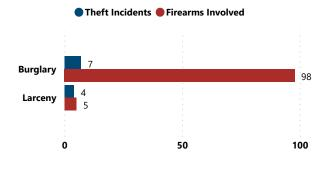


Thefts and Firearms Stolen by FFL Type

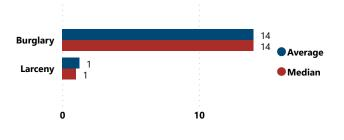
FFL Type	Total Incidents	% Total Incidents	Total # Firearms Involved	% Total Firearms Involved
01	10	90.9%	102	99.0%
02	1	9.1%	1	1.0%
Total	11	100.0%	103	100.0%



Total # of Incidents and Firearms Involved by Theft Type



Average and Median # of Firearms Involved per Theft Incident by Theft Type




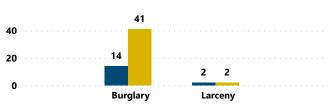
Firearms Stolen by Weapon Type					
Weapon Type	Total # Firearms Involved	% of Total			
PISTOL	70	68.0%			
REVOLVER	22	21.4%			
RIFLE	8	7.8%			
SHOTGUN	2	1.9%			
DERRINGER	1	1.0%			
Total	103	100.0%			

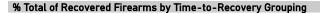
RECOVERED FIREARMS ASSOCIATED WITH ALL FFL BURGLARIES, ROBBERIES, & LARCENIES WITHIN STATE, 2017 - 2021

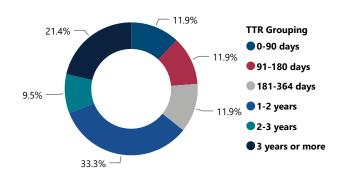


Total # of Theft Incidents Involving at Least 1 Recovered Firearm by Theft Type



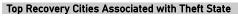







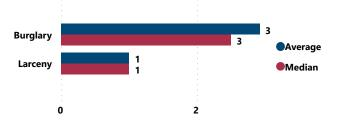
Distance Between FFL Theft Location and Recovery Location

Distance (Miles) from FFL Theft to Recovery Location	# of Recovered Firearms	% of Total Recovered Firearms w/ Distance Measured
(A) 0-10	12	37.50%
(B) 11-25	7	21.88%
(C) 26-50	9	28.13%
(E) 101-200	3	9.38%
(G) More than 300	1	3.13%
Total	32	100.00%





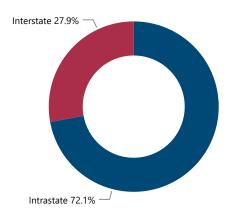
Average and Median # of Firearms Recovered per Theft Incident Involving at Least 1 Recovered Firearm by Theft Type

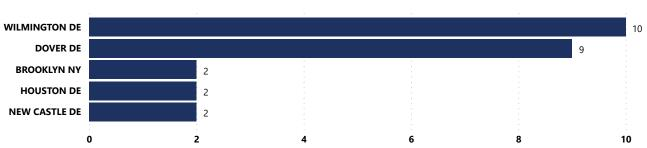


Recovered Firearms by Possessor Age

Possessor Age Grouping	# of Recovered Firearms	% of Total Recovered Firearms w/ Possessor Age Determined
17 and below	2	5.56%
18-24	15	41.67%
25-34	10	27.78%
35 and older	9	25.00%
Total	36	100.00%

% Total of Recovered Firearms by Theft-to-Recovery Location





CRIME GUNS RECOVERED AND TRACED, 2017 - 2021

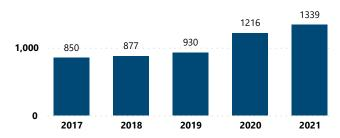
Traced Crime Guns

6,626



Top Recovery Cities	i	Top Source States	
Recovery City	# of Recovered Crime Guns	Source State	# of Recovered Crime Guns
WILMINGTON	1,725	DE	3,481
DOVER	577	PA	508
NEWARK	572	MD	227
NEW CASTLE	454	VA	164
BEAR	146	GA	133
Total	3,474	Total	4,513

Crime Guns Traced to a Known Purchaser by Year



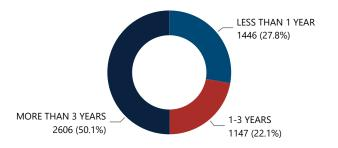
Crime Guns by Possessor Age

Possessor Age Group	# of Recovered Firearms	% of Total Recovered Firearms w/ Possessor Age Determined
17 and below	171	3.3%
18-21	607	11.6%
22-24	674	12.9%
25-34	1,707	32.6%
35-44	958	18.3%
45-54	561	10.7%
55-64	367	7.0%
65 and Over	184	3.5%
Total	5,229	100.0%

Median TTC (Years)	Median Age of Possessor
2.6	31

Top Source Cities				
Source City	Source State	# of Recovered Crime Guns		
NEWARK	DE	1,126		
NEW CASTLE	DE	540		
DOVER	DE	526		
WILMINGTON	DE	362		
SEAFORD	DE	121		
Total		2,675		

Crime Guns by TTC Grouping



Crime Guns by FFL-to-Recovery Location

Distance (Miles) from FFL to Recovery Location	# of Recovered Firearms	% of Total Recovered Firearms w/ Distance Measured
0 - 10	2,123	46.6%
11 - 25	693	15.2%
26 - 50	530	11.6%
51 - 100	279	6.1%
101 - 200	179	3.9%
201 - 300	92	2.0%
More than 300	659	14.5%
Total	4,555	100.0%

Purchaser Known, Possessor Unknown Female 6.7% 802 (15.4%) Purchaser and Possessor are Same In...

1081 (20.7%)

Crime Guns by Possessor Gender Crime Guns by Purchaser/Possessor Grouping when Purchaser is Known

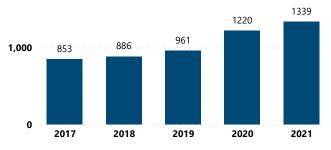
Purchaser and Possessor are Different 3327 (63.9%)

CRIME GUNS SOURCED FROM THIS STATE, 2017 - 2021

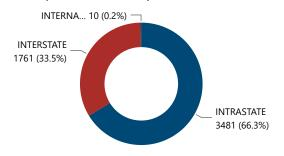




Crime Guns Traced to a Known Purchaser by Year



Crime Guns by Source-to-Recovery Location



Median TTC (Years) Median Age of Purchaser 2.3

Top Recovery States		Top Recovery Cities	
Recovery State	Recovered Crime Guns	Recovery City/State	Recovered Crime Guns
DE	3,481	WILMINGTON, DE	1,049
MD	644	DOVER, DE	411
PA	466	NEWARK, DE	410
NJ	179	NEW CASTLE, DE	311
NY	99	PHILADELPHIA, PA	226
Total	4,869	Total	2,407

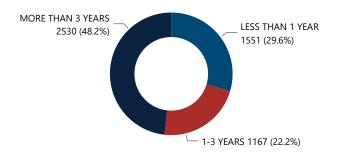
32

0.1%

0.3%

100.0%

Crime Guns by TTC Grouping



Crime Guns by Purchaser Age

Purchaser Age Group	# of Recovered Firearms	% of Total Recovered Firearms w/ Purchaser Age Determined
18-21	331	6.4%
22-24	855	16.5%
25-34	1,701	32.8%
35-44	1,008	19.5%
45-54	634	12.2%
55-64	403	7.8%
65 and Over	249	4.8%
Total	5,181	100.0%

Distance (Miles) from Purchaser's Known Residence to FFL Location	# of Recovered Firearms	% of Total Recovered Firearms w/ Distance Measured
0 - 10	3,170	68.5%
11 - 25	933	20.2%
26 - 50	396	8.6%
51 - 100	101	2.2%
101 - 200	11	0.2%

4

13

4,628

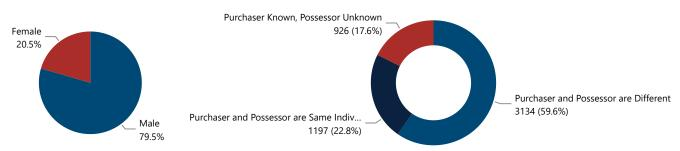
Crime Guns by Purchaser-to-FFL Location

Crime Guns by Purchaser Gender Crime Guns by Purchaser/Possessor Grouping when Purchaser is Known

201 - 300

Total

More than 300



RECOVERED CRIME GUN CHARACTERISTICS, 2017 - 2021

Most Frequently Traced Crime Gun Type

PISTOL



Most Frequently Traced Crime Gun Make-Type-Caliber TAS-P-9

Suspected PMFs **Recovered and Traced**

119

Most Common Types of Crime Guns Recovered and Traced

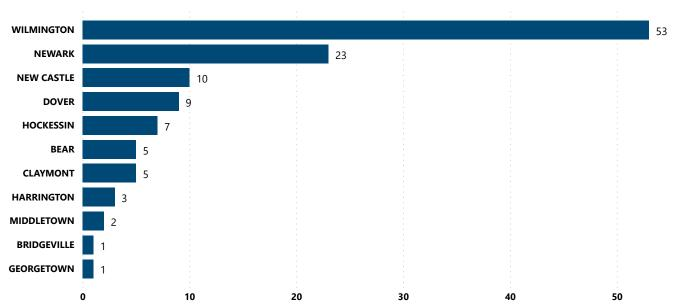
Weapon Description	2017	% Change 2017-2018	2018	% Change 2018-2019	2019	% Change 2019-2020	2020	% Change 2020-2021	2021	% Change 2017-2021	Total ▼
PISTOL	730	-3.2 %	707	4.2 %	737	42.2 %	1,048	16.4 %	1,220	67.1 %	4,442
REVOLVER	162	-17.3 %	134	20.9 %	162	-10.5 %	145	-11.0 %	129	-20.4 %	732
RIFLE	112	8.9 %	122	34.4 %	164	-3.0 %	159	0.0 %	159	42.0 %	716
SHOTGUN	104	32.7 %	138	-16.7 %	115	27.0 %	146	5.5 %	154	48.1 %	657
Total	1,108	-0.6 %	1,101	7.0 %	1,178	27.2 %	1,498	10.9 %	1,662	50.0 %	6,547

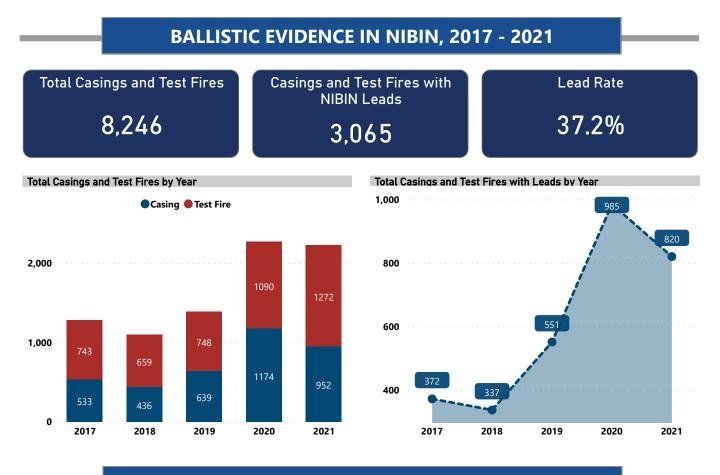
Top Crime Gun	Calibers	Top Crime Gun Type-Caliber Combinations					
Caliber	# of Recovered Crime Guns	Weapon Type-Caliber	# of Recovered Crime Guns				
9	2,473	P-9	2,439				
22	657	P-40	629				
40	634	S-12	498				
12	500	P-380	466				
380	468	P-45	390				
45	404	PR-38	260				
38	269	R-22	249				
357	175	P-22	231				
32	123	PR-22	169				
25	111	PR-357	153				
Total	5,814	Total	5,484				

Top Crime Gun Make-Type-Caliber Combinations

Make-Weapon Type-Caliber	# of Recovered Crime Guns
TAS-P-9	458
GLC-P-9	367
SW-P-9	352
SR-P-9	254
GLC-P-40	213
SW-P-40	185
REM-S-12	146
SKY-P-9	144
IMC-P-9	113
SIG-P-9	107
SR-P-380	107
Total	2,446

Top Recovery Cities for Suspected PMF Traces





RECOVERED PISTOLS IN NIBIN, 2017 - 2021



