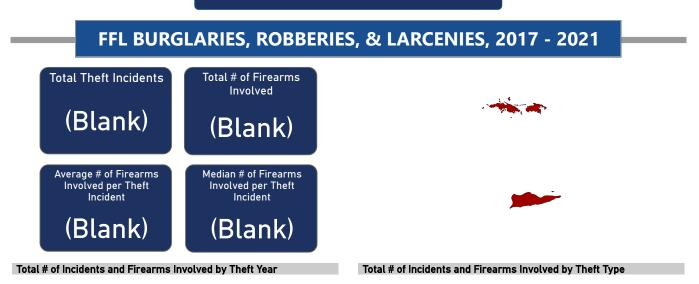
Click HERE for an explanation of the data.

U.S. VIRGIN ISLANDS



% of Thefts by Number of Firearms Stolen

Average and Median # of Firearms Involved per Theft Incident by Theft Type

					Firearms Stolen by Weapon T	ype		
					Weapon Type	•	Total # Firearms Involved	% of Total
Thefts a	nd Firearms S	Stolen by FFL	Туре			•		
FFL	Total	% Total	Total #	% Total				
Туре	Incidents	Incidents	Firearms	Firearms				
			Involved	Involved				

RECOVERED FIREARMS ASSOCIATED WITH ALL FFL BURGLARIES, ROBBERIES, & LARCENIES WITHIN STATE, 2017 - 2021 Average # of Firearms Recovered per Theft Incident w/ at Least 1 Total Theft Incidents w/ at Total # of Recovered Median # of Firearms Recovered per Theft Incident w/ at Least 1 Least 1 Recovered Firearm **Firearms** Recovered Firearm Recovered Firearm (Blank) (Blank) (Blank) (Blank) Average and Median # of Firearms Recovered per Theft Incident Total # of Theft Incidents Involving at Least 1 Recovered Firearm by Involving at Least 1 Recovered Firearm by Theft Type Theft Type

% Total of Recovered Firearms by Time-to-Recovery Grouping	% Total of Recovered Fire	earms by Time-to	-Recovery Grou	pina
--	---------------------------	------------------	----------------	------

Recovered Firearms by Possessor Age

Possessor Age Grouping # of Recovered Firearms % of Total Recovered Firearms w/ Possessor Age Determined

% Total of Recovered Firearms by Theft-to-Recovery Location

Distance Between FFL Theft Location and Recovery Location

Distance (Miles) from # of Recovered % of Total Recovered FFL Theft to Recovery Firearms / Distance Location Measured

Top Recovery Cities Associated with Theft State

CRIME GUNS RECOVERED AND TRACED, 2017 - 2021

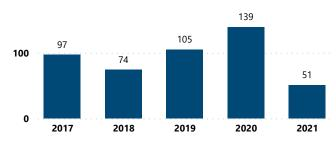
Traced Crime Guns

745



Top Recovery Cities	Top Sour	ce States	
Recovery City	# of Recovered Crime Guns	Source State	# of Recovered Crime Guns
SAINT THOMAS	163	FL	173
CHRISTIANSTED	131	VI	100
FREDERIKSTED	91	GA	58
CHARLOTTE AMALIE	25	TX	32
SAINT CROIX	23	ОК	16
Total	433	Total	379

Crime Guns Traced to a Known Purchaser by Year



Crime Guns by Possessor Age

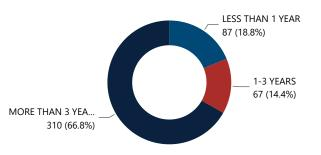
Possessor Age Group	# of Recovered Firearms	% of Total Recovered Firearms w/ Possessor Age Determined
17 and below	1	0.5%
18-21	39	17.7%
22-24	54	24.5%
25-34	81	36.8%
35-44	31	14.1%
45-54	9	4.1%
55-64	5	2.3%
Total	220	100.0%

Median TTC (Years) Median Age of Possessor 4.6 31

Top Source Cities

Source City	Source State	# of Recovered Crime Guns
ST CROIX	VI	62
ORLANDO	FL	29
ST THOMAS	VI	16
SAINT THOMAS	VI	15
АРОРКА	FL	12
Total		134

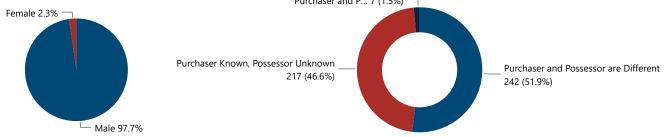
Crime Guns by TTC Grouping



Crime Guns by FFL-to-Recovery Location

Distance (Miles) from FFL to Recovery Location	# of Recovered Firearms	% of Total Recovered Firearms w/ Distance Measured
0 - 10	9	4.0%
11 - 25	2	0.9%
51 - 100	4	1.8%
More than 300	209	93.3%
Total	224	100.0%

Crime Guns by Possessor Gender Crime Guns by Purchaser/Possessor Grouping when Purchaser is Known Purchaser and P... 7 (1.5%) —

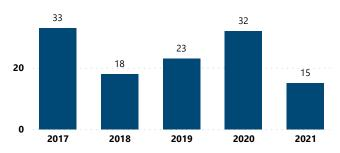


CRIME GUNS SOURCED FROM THIS STATE, 2017 - 2021

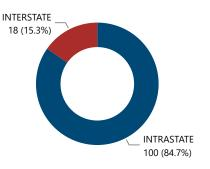


Known Purchaser 121

Crime Guns Traced to a Known Purchaser by Year



Crime Guns by Source-to-Recovery Location



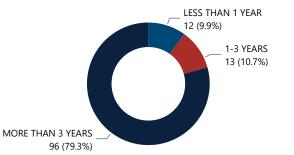
Crime Guns by Purchaser Age

Purchaser Age Group	# of Recovered Firearms	% of Total Recovered Firearms w/ Purchaser Age Determined
18-21	2	1.8%
22-24	8	7.3%
25-34	53	48.2%
35-44	23	20.9%
45-54	7	6.4%
55-64	14	12.7%
65 and Over	3	2.7%
Total	110	100.0%



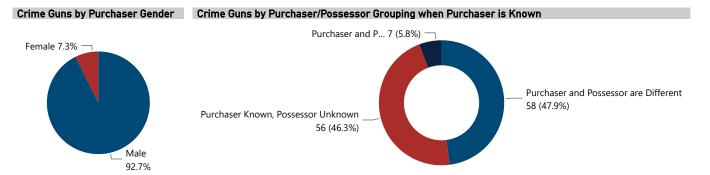
Top Recovery States		Top Recovery Cities	
Recovery State	Recovered Crime Guns	Recovery City/State	Recovered Crime Guns
VI	100	CHRISTIANSTED, VI	37
FL	5	SAINT THOMAS, VI	28
GA	4	FREDERIKSTED, VI	19
TN	3	SAINT CROIX, VI	8
Total	112	Total	92

Crime Guns by TTC Grouping



Crime Guns by Purchaser-to-FFL Location

Distance (Miles) from Purchaser's Known Residence to FFL Location	# of Recovered Firearms	% of Total Recovered Firearms w/ Distance Measured
0 - 10	12	75.0%
11 - 25	3	18.8%
26 - 50	1	6.3%
Total	16	100.0%



RECOVERED CRIME GUN CHARACTERISTICS, 2017 - 2021

Most Frequently Traced Crime Gun Type

PISTOL



Most Frequently Traced Crime Gun Make-Type-Caliber

GLC-P-40

Suspected PMFs Recovered and Traced

43

Most Common Types of Crime Guns Recovered and Traced

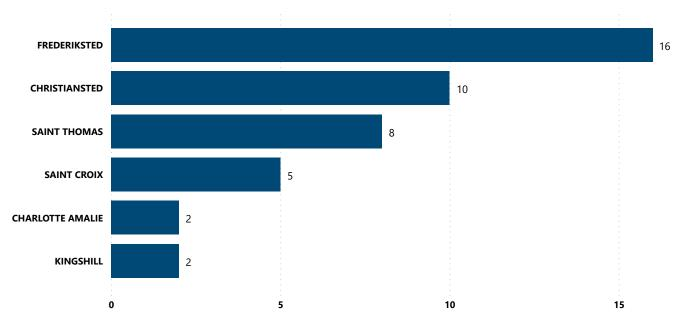
Weapon Description	2017	% Change 2017-2018	2018	% Change 2018-2019	2019	% Change 2019-2020	2020	% Change 2020-2021	2021	% Change 2017-2021	Total
PISTOL	111	-20.7 %	88	61.4 %	142	39.4 %	198	-64.6 %	70	-36.9 %	609
REVOLVER	25	-48.0 %	13	15.4 %	15	-40.0 %	9	-66.7 %	3	-88.0 %	65
RIFLE	11	-45.5 %	6	83.3 %	11	9.1 %	12	-75.0 %	3	-72.7 %	43
SHOTGUN	3	66.7 %	5	-80.0 %	1	500.0 %	6	-83.3 %	1	-66.7 %	16
Total	150	-25.3 %	112	50.9 %	169	33.1 %	225	-65.8 %	77	-48.7 %	733

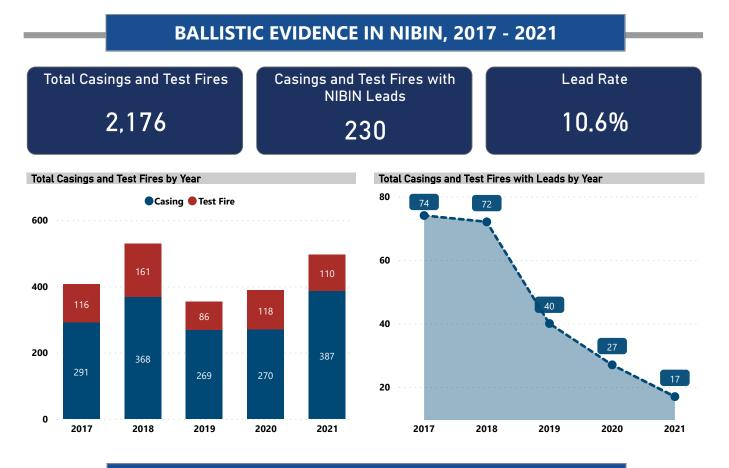
Top Crime Gun	Calibers	Top Crime Gun Type-Cali	ber Combinations
Caliber	# of Recovered Crime Guns	Weapon Type-Caliber	# of Recovered Crime Guns
9	227	P-9	227
40	219	P-40	219
45	64	P-45	63
38	49	PR-38	46
380	26	P-380	26
22	24	R-223	12
762	18	S-12	12
357	15	P-10	9
MULTI	15	P-22	9
223	13	P-25	9
Total	670	P-762	9 🗸
		Total	650

Top Crime Gun Make-Type-Caliber Combinations

Make-Weapon Type-Caliber	# of Recovered Crime Guns
GLC-P-40	123
GLC-P-9	74
TAS-P-9	39
SW-P-40	27
SW-PR-38	26
SW-P-9	25
GLC-P-45	23
IMC-P-40	21
POR-P-40	17
SR-P-9	16
Total	391

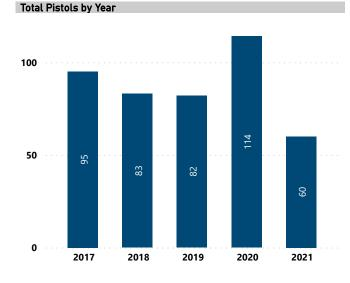
Top Recovery Cities for Suspected PMF Traces





RECOVERED PISTOLS IN NIBIN, 2017 - 2021







Total Pistols with Leads by Year

