



Kentucky

Department of Justice Bureau of Alcohol, Tobacco, Firearms and Explosives

Office of Strategic Intelligence and Information Data Source: Firearms Tracing System

January 1, 2014 - December 31, 2014

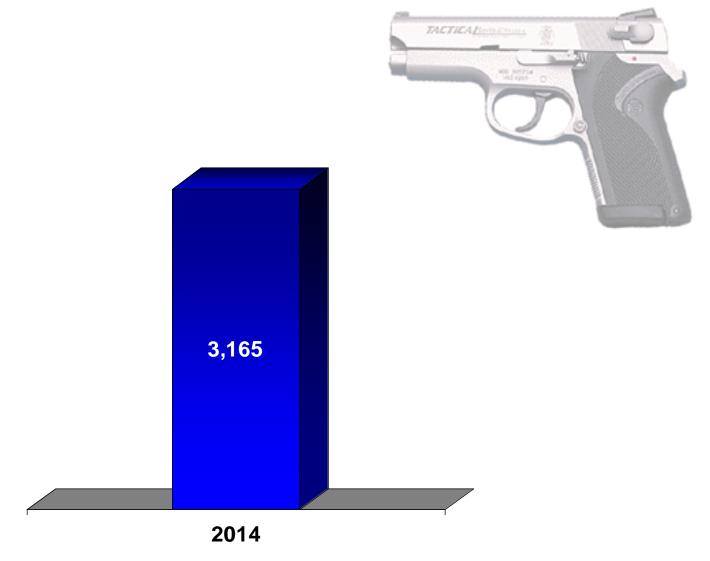


ATF Firearms Trace Data Disclaimer



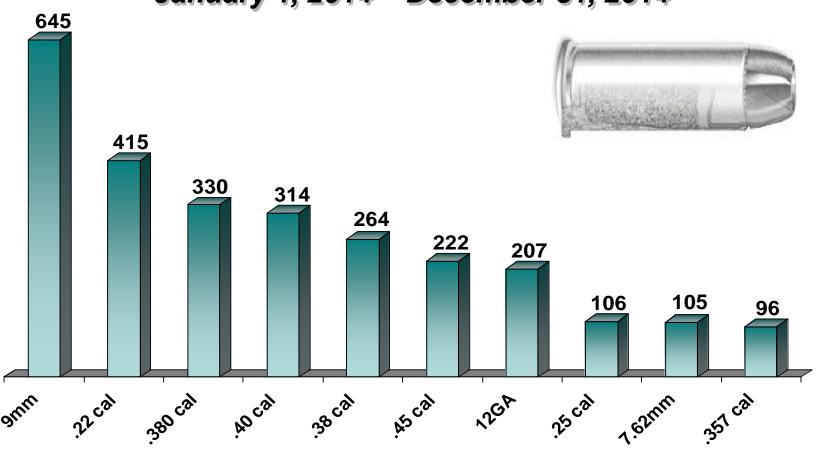
- (1) Firearm traces are designed to assist law enforcement authorities in conducting investigations by tracking the sale and possession of specific firearms. Law enforcement agencies may request firearms traces for any reason, and those reasons are not necessarily reported to the Federal Government. Not all firearms used in crime are traced and not all firearms traced are used in crime.
- (2) Firearms selected for tracing are not chosen for purposes of determining which types, makes or models of firearms are used for illicit purposes. The firearms selected do not constitute a random sample and should not be considered representative of the larger universe of all firearms used by criminals, or any subset of that universe. Firearms are normally traced to the first retail seller, and sources reported for firearms traced do not necessarily represent the sources or methods by which firearms in general are acquired for use in crime.

Total Number of Firearms Recovered and Traced in Kentucky by Calendar Year



Firearm Types with a Kentucky Recovery January 1, 2014 - December 31, 2014 1,777 452 305 Shotouns Deringers ces Shotouns Deringers Shotouns Deringers Shotouns Deringers Shotouns Deringers Shotouns Deringers 18 Combinativi Weapons Gilencer Any Other Weapons Pistols Perolyers Receivers Frame's JAKAOMA TYPES Machineduns

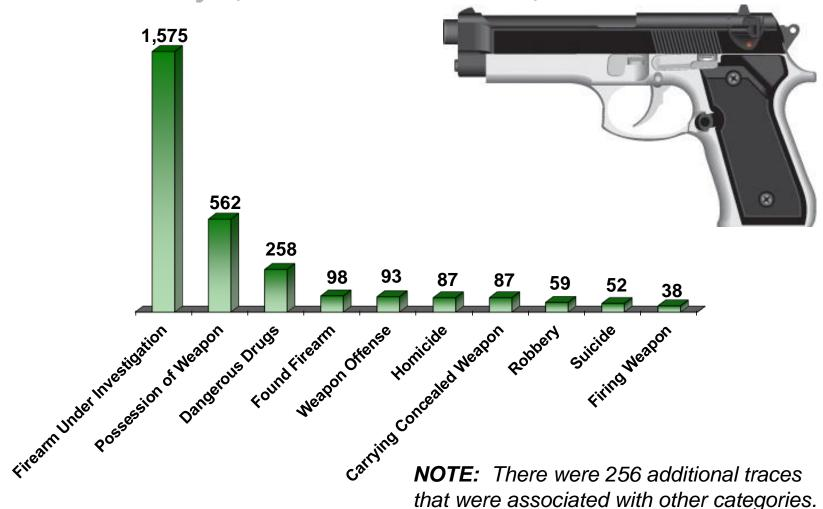
Top Calibers Reported on Firearm Traces with a Kentucky Recovery January 1, 2014 – December 31, 2014



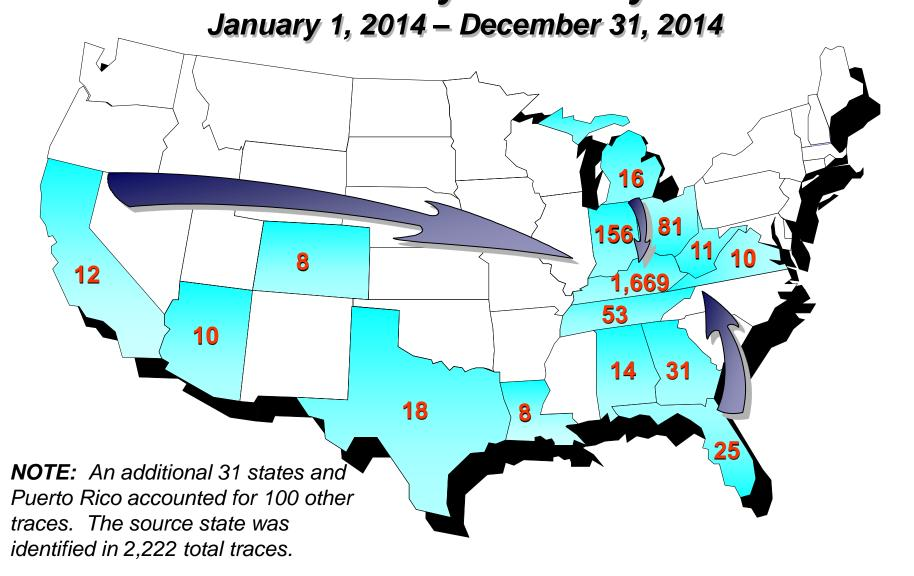
NOTE: There were 354 additional traces that were associated with other calibers. There were 107 traces with an unknown caliber.

Top Categories Reported on Firearm Traces with a Kentucky Recovery

January 1, 2014 - December 31, 2014

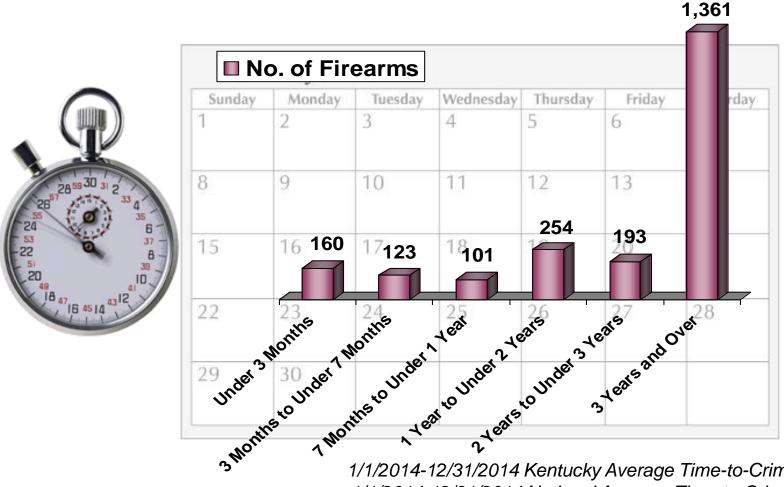


Top 15 Source States for Firearms with a Kentucky Recovery



Time-To-Crime Rates for Firearms with a Kentucky Recovery

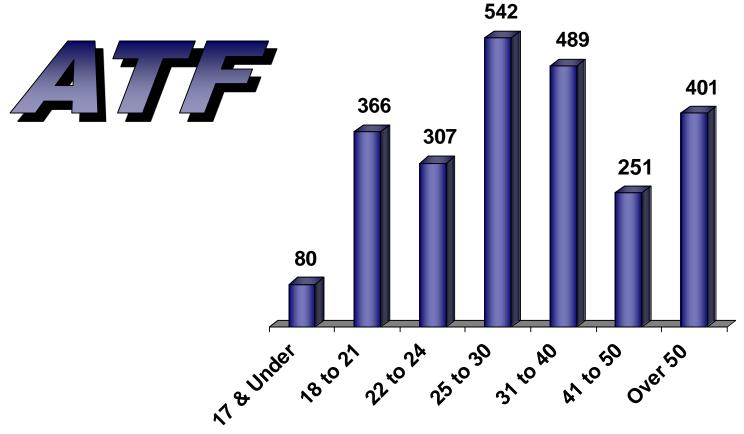
January 1, 2014 - December 31, 2014



1/1/2014-12/31/2014 Kentucky Average Time-to-Crime: **9.72 Years** 1/1/2014-12/31/2014 National Average Time-to-Crime: **10.88 Years**

Age of Possessors for Firearms with a Kentucky Recovery

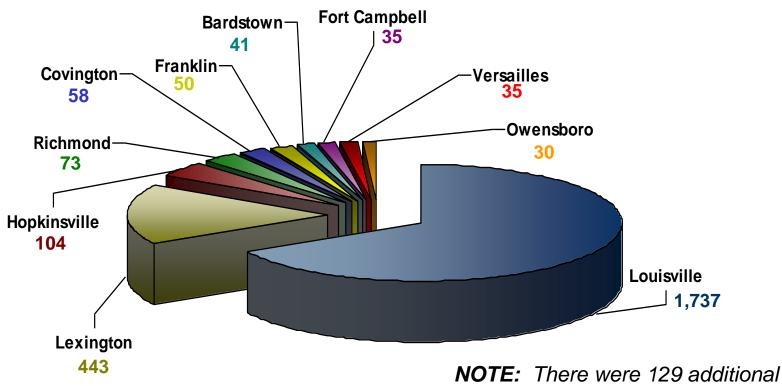
January 1, 2014 - December 31, 2014



1/1/2014-12/31/2014 Kentucky Average Age of Possessor: **34 Years** 1/1/2014-12/31/2014 National Average Age of Possessor: **36 Years**

Top Recovery Cities for Firearms with a Kentucky Recovery

January 1, 2014 - December 31, 2014



municipalities that accounted for 556 other traces. The recovery city could not be determined for three traces.

Analytical Criteria Used to Compile the Enclosed Statistics

- Total Number of Firearms Recovered and Traced
 - •Includes traces with a recovery state of Kentucky. Traces in which the recovery state was not provided were included when the requesting agency state was equal to Kentucky.
 - •Includes Firearms Recovered and Traced between 1/1/2014 12/31/2014, or, if the recovery date was blank, the trace entry date was between 1/1/2014 12/31/2014.
 - •Duplicate traces, Firearms Not Recovered, Gun Buyback and Firearms Turned In are not included in this figure.
 - •Data was extracted from the Firearms Tracing System (FTS) on May 1, 2015.
 - •All traces may not have been submitted or completed at the time of this study.
- Firearm Types and Calibers with a Kentucky Recovery
 - •Includes same criteria as Total Number of Firearms Recovered and Traced.
- Top Categories Reported on Firearm Traces with a Kentucky Recovery
 - •Includes same criteria as Total Number of Firearms Recovered and Traced. Beginning in CY 2010, attempted homicide, attempted suicide and negligent vehicular manslaughter are reported in separate categories.
- Top Source States for Firearms with a Kentucky Recovery
 - •Includes same criteria as Total Number of Firearms Recovered and Traced.
 - •Traces must identify a purchaser and the state in which the final dealer is located.
- Time-to-Crime Rates for Firearms with a Kentucky Recovery
 - •Includes same criteria as Total Number of Firearms Recovered and Traced.
 - •Traces must identify a purchaser.
 - •Time-to-Crime was calculated for those traces in which the purchase date could be subtracted from the recovery date.
- Age of Possessors for Firearms with a Kentucky Recovery
 - •Includes same criteria as Total Number of Firearms Recovered and Traced.
 - •Includes traces that provide a possessor and the possessor's date of birth.
 - •Possessor's age is calculated by subtracting the possessor's date of birth from the recovery date.
- Top Recovery Cities for Firearms with a Kentucky Recovery
 - •Includes same criteria as Total Number of Firearms Recovered and Traced.
 - •Includes traces with a recovery city, or, if the recovery city was not provided, the requesting agency had jurisdiction only within that city.